### INCOME STATEMENT DECEMBER 31 (UNAUDITED)

	2018	2019
Interest on Loans	\$14,267,006	\$16,291,497
Interest on Investments	1,568,615	1,468,009
Total Interest Income	15,835,621	17,759,506
Dividend and Interest Expense	1,643,072	2,665,073
Interest on Borrowed Funds	209,314	262,812
Total Interest Expense	1,852,386	2,927,885
Net Interest Income	13,983,235	14,831,621
Provision for Loan Losses	1,000,000	1,396,000
Net Interest Income After Provision	12,983,235	13,435,621
Other Income	5,133,669	5,633,760
Operating Expenses	14,811,922	16,180,670
Net Income	\$3,304,982	\$2,888,711



## BOARD OF DIRECTORS

Michael Palumbo, Chairperson Jean Thomas, Vice-Chairperson Tom Thompson, Secretary Eileen Koutny, Treasurer Jimmy Luthmann, Member Howard Spencer, Member Gary Vick, Member

### BALANCE SHEET DECEMBER 31 (UNAUDITED)


Total Assets	\$411,929,028	\$454,881,593
Other Assets	13,243,920	14,261,751
Land, Building & Other Fixed Asse	ets 9,644,993	16,683,820
Total Investments	44,323,291	34,251,301
Cash	15,271,668	24,374,901
Net Loans	329,445,156	365,309,820
Allowance for Loan Losses	4,494,075	4,675,019
Total Loans	\$333,939,231	\$369,984,839
ASSETS	2018	2019

#### **LIABILITIES & EQUITY**

Total Liabilities & Member Equity	\$411,929,028	\$454,881,593
Total Member Equity	42,880,770	46,392,623
Income (Loss)	134,966	758,108
Accumulated Other Comprehensi	ive	
Reserves and Undivided Earnings	42,745,804	45,634,515
Other Liabilities	6,036,952	6,781,865
Dividends and Interest Payable	323,248	403,230
Borrowed Funds	10,000,000	27,000,000
Total Deposits	\$352,688,058	\$374,303,875

# **SUPERVISORY COMMITTEE**

Dorothy Fern, Chairperson Diana Allen, Vice Chairperson Timothy Jenks, Member Monica Hughes, Member Susan Bluck, Member



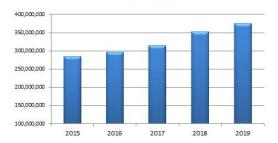


### **MISSION STATEMENT**

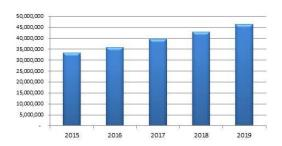
To be our members' most trusted financial partner.

989-739-1401 northlandcu.com

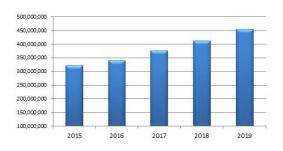
#### **Total Deposits**



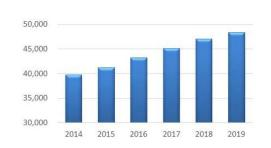
#### **Total Equity**



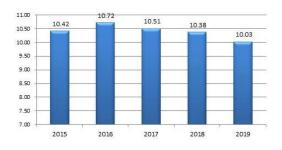
#### **Total Assets**



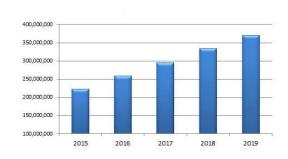
#### **Total Members**



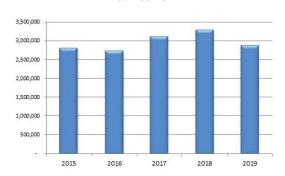
Net Worth to Total Assets %



#### **Gross Loans**



#### **Net Income**



#### Return on Average Assets %

